CRAFTLINE STORAGE SYSTEMS

Catalog No. SPR07



FROM BRIGHT IDEAS COME EXCELLENT SOLUTIONS

ABOUT PLATT & LABONIA

Retail Merchandising, POP Units & Custom Storage Systems

Servicing industrial markets for over 60 years with successful marketing and promotional products, Platt & LaBonia is proud to supply innovative merchandising, point-of-purchase displays and custom storage systems for leading home improvement, hardware, automotive retail stores and industrial leaders.

Our sales and design team can help individual companies or large retail venues develop market plans, creative POP products, storage systems and long lasting metal and plastic merchandising displays.



As illustrated in this new Craftline Catalog we are continuously expanding our line of stocked products. Our 60 plus years of experience designing and manufacturing storage products for some of the best names in the industry has been the blueprint for Craftline Storage Systems products. We have listened and reacted to our customers suggestions and have designed our products around quality, functionality, experience and value.

All of us here at Craftline/Platt & LaBonia Company thank you for considering Craftline products and we will continue to do what ever possible to maintain and support our distributor partners and their customers.

Thanks for your support and most of all, thanks for you business.



<u>Index</u>

Product	Page
Bin Cabinets, Scoop Front	
Service Tray Rack, Ball Bearing Slide	
Service Tray Rack, Friction Slides	
Service Tray Rack, Shelves	
Metal Service Trays	
Plastic Service Trays	
4 Drawer Slide Rack Cabinet	
Large Drawer System, Knob Lock	9
Large Drawer System, Keyed Lock	
Small Drawer System	
Storage Cabinet, Single Door	. 11
Storage Cabinet, Double Door	
Storage Drawer Cabinet	
Tip-Out Bin with Upper Storage	14
Tip-Out Storage Bins, 1 to 4 Tray	15
Triple Drawer Cart	
Single Drawer Cart	17
Workbench, 3 Drawer	
Workbench	18
Tool Chests, 6 Drawer, 7 Drawer, 9 Drawer	19
Intermediate Tool Chest,	
Roller Tool Chests	
Portable Tool Boxes	22
Bases & Accessories	23

CRAFTLINE STORAGE SYSTEMS

BY PLATT & LABONIA COMPANY

 P.O. BOX 398, 70 STODDARD AVENUE

 NORTH HAVEN, CT 06473

 (800) 505-9099
 Toll Free

 (203) 239-5681
 Phone

 (203) 234-7978
 Fax

www.craftline.us

Website

(1)

SCOOP FRONT BIN CABINETS PL-BC40, PL-BC32, PL-BC18, PL-BC12, PL-BC8 PATENTED SCOOP FRONT BIN DESIGN (PL-BC40 Shown) Craftlines Scoop Front Bin Cabinets make retrieving bin contents a snap. No more cutting your fingertips trying to get those jagged tipped fasteners out of those flat front bins. With Craftlines unique "Scoop Front Bin" design, small items just roll into the palm of your hand, no more digging for items stuck in the corners like those other bins. All Craftline Scoop Front Bin Cabinets have a black texture powder coat finish, flat surface label area for each bin, 35.25" W x 12.5" D x 21" H and are available in 40 bin, 32 bin, 18 bin, 12 bin and 8 bin configurations. Each of these Bin Cabinets have mounting holes, are fully stackable and match up perfectly with other Craftline Storage items. Features Bins Part # Patented Scoop Front design 40 PL-BC-40 • Black Texture Powder Coat Finish 32 • PL-BC-32 Label Area Each Bin 18 PL-BC-18 • Available in Five Different Bin Configurations 12 PL-BC-12 • Stackable 8 PL-BC-8 • Heavy Duty Industrial Construction

Related Products	<u>Accessories</u>
Drawer Cabinet Pg. <u>13</u>	Coordinating Base #PL-35B
Utility Storage Cabinet Pg. <u>12</u>	

HEAVY DUTY, BALL BEARING SLIDE, SERVICE TRAY RACKS, 6 DRAWER & 4 DRAWER



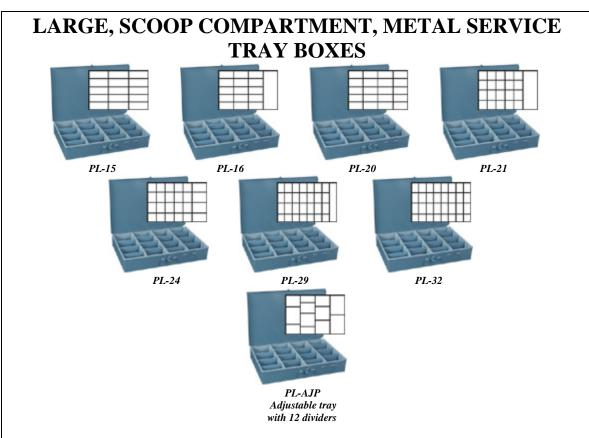
PL-4DH-M Shown

Craftline's Service Tray Racks are designed to hold large metal or plastic scoop compartment service trays. The drawers in these heavy duty cabinets slide in and out with heavy duty ball bearing slides and are manufactured with solid drawer bottoms for maximum drawer support. Constructed from 20 gauge steel with a rust and contaminant resistant black powder coat finish, these heavy duty service tray racks can take the abuse of professional use. Craftline's heavy duty ball bearing slide service tray racks are available with 4 or 6 drawers, can be stacked with included hardware and coordinate with other products for modular capabilities. Coordinated base and leg sets are also available. (Service Trays Not Included)

Specifications	Model PL-4DH-M	Model PL-6DH-M
Width	20.5"	20.5"
Height	15"	24 13/16"
Depth	12.5"	12.5"
No. of Drawers	4	6
Ball Bearing Drawer Slides	Yes	Yes
Color	Black Powder Coat	Black Powder Coat
Weight	42 lbs.	63 lbs.
Optional Base No.	PL-20B-M	PL-20B-M
Optional Leg Set	PL-LS-M	PL-LS-M
Related Products		
Metal Service Trays Pg. <u>6</u>		
Plastic Service Trays Pg. 7		

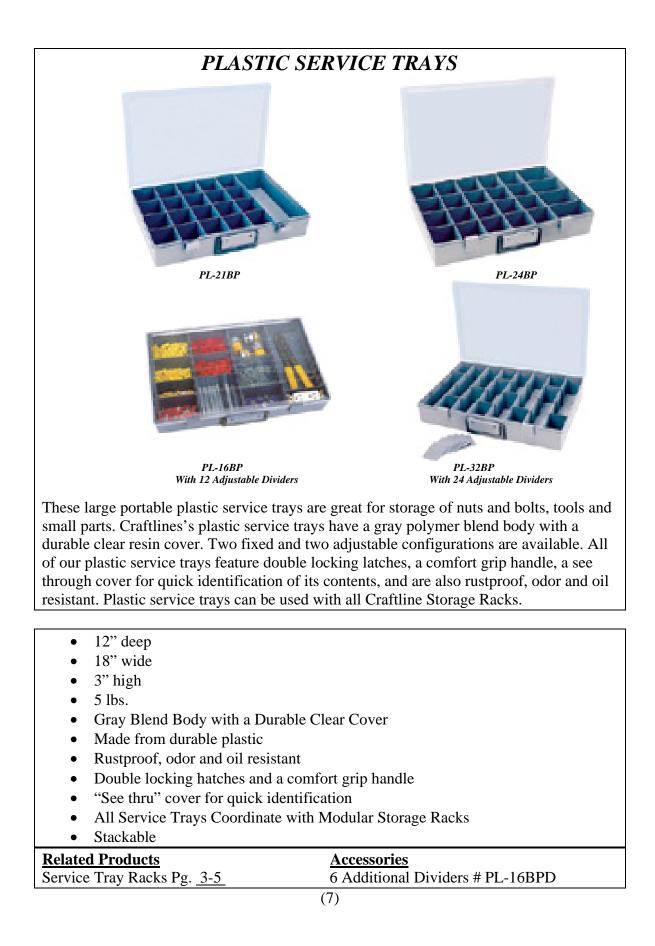


4 TIER SERVICE TRAY RACK				
PL-4DL-M				
This 4 Tier Service Tray Rack is designed to hold 4 metal or plastic service trays. The				
unit is equipped with 4 solid shelves so service trays can be stacked and easily removed.				
The unit is constructed from 20 gauge steel with a black powder coated finish, it can take				
wear and tear from everyday use. The unit is also stackable and can coordinate with other products for modular capability.				
products for modular capability.				
• 20.5" wide				
• 12.5" deep				
• 15" high				
• 20 lbs				
Black Powder Coat				
• 20 gauge durable steel construction				
Holds 4 Metal or Plastic Service Trays				
• Stackable				
Related Products Accessories				
Metal Service Trays Pg. 6Coordinating Base #PL-20B-M				
Plastic Service Trays Pg. 7 Leg Set #PL-LS-M				



Keep all your small parts together with Craftline's durable steel storage trays. They are the perfect shop storage container. Store small parts, fasteners and just about anything in the plastic scoop compartments. Other features include locking catches and a carry handle with a thumb grip for added comfort. Available in 8 different compartment tray configurations and can be used in all Craftline 6 drawer or 4 drawer, ball bearing slide or friction slide storage racks.

metion shae storage racks.				
Specifications	<u>Compartment Sizes</u>			
• 18" wide	<u>Tray No.</u>	No. of Compartment.	<u>s</u> Width	<u>Length</u>
• 12" deep	<u>PL-15</u>	15		
• 3" high	PL-16	15	4 5/16"	2 1/8"
Baked Enamel Industry		1	4 5/16"	11 11/16"
Standard Gray Finish	PL-20	20	4 5/16"	2 1/4"
Durable Cold Rolled	PL-21	20		
Steel Construction		1		
• Thumb grip handle and catch	PL-24	20	2 9/16"	2 13/16"
Card Holder for easy		4	3 7/8"	2 13/16"
contents identification	PL-29	28		
All Service Trays Coordinate		1		
with Modular Storage Racks	<u>PL-32</u>	32	2 1/8"	2 13/16"
• 8 lbs.	PL-AJP	Adjustable Smalle	est Size 1'	' X 4 5/16''
Packaged 1 per carton Largest Size 11 11/16" X 4 5/10			<u>X 4 5/16"</u>	
Related Products Accessories				
Service Tray Racks PG. 3-5 12 Additional Dividers #PL-AJPD)	





Coordinating Base #PL-20B-M Leg Set #PL-LS-M

LARGE DRAWER SYSTEM KNOB or KEYED LOCK



Drawer Storage Systems with various drawer combinations to fit your storage needs. These Drawer Cabinets are constructed from thick 20 gauge steel with a durable Black powder Coated Finish to withstand rugged everyday use. Each drawer is equipped with Heavy Duty Ball Bearing Slides for a smooth quiet slide. A removable Polystyrene Plastic Insert with 12 adjustable dividers enables you to customize each drawer or just simply remove the insert for storage of tools or larger items. These Drawer Cabinets are available with either a keyed lock for maximum security or a knob that turns to secure drawers. The Aluminum extruded drawer pulls come conveniently with a label area. Single Drawers are 3" high and Double Drawers are 6" high. Available in 4 different Drawer Combinations.

KEYED LOO	CK	KNOB LOCI	K
Part #	Description	Part #	Description
PL-BBL-7	7 Singles	PL-BBK-7	7 Singles
PL-BBL-6	5 Singles, 1 Double	PL-BBK-6	5 Singles, 1 Double
PL-BBL-5	3 Singles, 2 Doubles	PL-BBK-5	3 Singles, 2 Doubles
PL-BBL-4	1 Single, 3 Doubles	PL-BBK-4	1 Single, 3 Doubles

- 23.5" wide
- 22" deep
- 26" high
- 170 lbs.

•

- Single Drawers 3" High
- Double Drawers 6" High
- Black Powder Coat
- 20 Gauge durable steel construction
- Aluminum Extruded Drawer Pulls
- Label Area on all Drawers
- Drawers Equipped with Heavy Duty Ball Bearing Slides
- Drawers Outfitted with Polystyrene Insert with 12 Adjustable Dividers

(9)

Stackable

SMALL DRAWER SYSTEM




Like our large 26" tall Drawer System this smaller 15" Drawer Storage System also allows you to select various drawer combinations to fit your storage needs. Craftline Drawer Cabinets are constructed from thick 20 gauge steel with a durable Black Powder Coated Finish to withstand rugged everyday use. Each drawer is equipped with Heavy Duty Ball Bearing Slides for a smooth, quiet slide. A removable Polystyrene Insert with 12 adjustable dividers enables you to customize each drawer or remove the insert for storage of tools or larger items. Single Drawers are 3" high and Double Drawers are 6" high. Available in 3 different Drawer Combinations.

<u>Part #</u>	Description
PL-BB-4	4 Singles
PL-BB-3	2 Singles, 1 Double
PL-BB-2	2 Doubles

- 23.5" wide
- 22" deep
- 15" high
- 100 lbs.
- Single Drawers 3" High
- Double Drawers 6" High
- Black Powder Coat
- 20 Gauge Durable Steel Construction
- Aluminum Extruded Drawer Pulls with Label Area
- Drawers Equipped with Heavy Duty Ball Bearing Slides
- Drawers Outfitted with Polystyrene Removable Insert
- Stackable

Accessories

Coordinating Base #PL-23B 12 Additional Dividers #PL-BBD



Craftline's Storage Cabinets are constructed from 20 gauge steel with a Black Powder Coat Finish. This Cabinet can be free standing or can be mounted to a wall. Right or left opening door is equipped with a full length piano hinge and easy grip Polymer Handle for easy opening and closing. Inside the Cabinet are 2 shelves. Perfect for storing larger items that need some space. Coordinate with other Craftline Products for Modular capability.

<u>Features</u>

- 20.5" wide
- 12.5" deep
- 30" high
- 36 lbs.
- 2 Shelves
- Black Powder Coat
- 20 gauge durable steel construction
- Easy Grip Polymer Handle
- Free Standing or Wall Mount
- Right or Left Opening Door

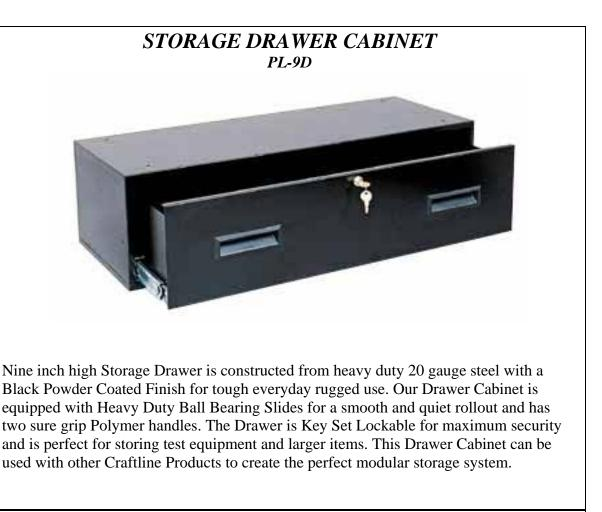
Accessories

Coordinating Base #PL-20B-M Leg Set #PL-LS-M

UTILITY / STORAGE CABINET **DOUBLE DOOR** PL-UC2R Utility or Storage Cabinet constructed from 20 gauge steel with a Black Powder Coated Finish. This Cabinet can be free standing or mounted on the wall. Full length piano hinges and easy grip Polymer Handles for easy opening and closing. Inside the Double Door Storage Cabinet are two fully adjustable shelves which snap in and out of notches for easy adjustment. Keep items secure by attaching a padlock to the provided hasp. Designed rugged for everyday use. Coordinate with other Craftline Products for Modular capability. 35 ¼" wide • 12.5" deep 30" high 55 lbs. 2 Adjustable Shelves Black Powder Coat

- 20 Gauge Durable Steel Construction
- Easy Grip Polymer Handles
- Free Standing or Wall Mount
- Hasp for Padlock

Related Products	<u>Accessories</u>
Drawer Cabinet Pg. <u>13</u>	Coordinating Base #PL-35B
Bin Cabinet Pg. 2	Leg Set #PL-LS-M
	(12)



- 35 ¹/₄" wide
- 12.5" deep
- 9" high
- 38 lbs.
- Black Powder Coat
- 20 gauge durable steel construction
- Heave Duty Ball Bearing Drawer Slides
- Polymer Sure Grip Drawer Handles
- Key Set Lockable

Related Products

Storage Cabinet Pg. <u>12</u> Bin Cabinet Pg. <u>2</u>



This easily accessible Tip-Out Storage Bin with a simple Tip-Out design makes storing and retrieving items a snap. It has a steel frame with a Black Powder Coated Finish. Each of the 4 Durable Plastic Trays have seven adjustable dividers to make 8 total compartments per tray. This unit also has a top storage compartment that measures 3" D x 6" H x 18" W with 2 shelves and a hinged door. Can be Bench or Wall mounted, stackable with any other Craftline Tip-Out Bin with supplied hardware.

Features

- 19" wide
- 4" deep
- 26 ³/₄" high
- 15 lbs.
- 4 Tip-Out Trays
- 7 Removable / Adjustable Dividers per Tray
- Top Storage Area with 2 Shelves and Hinged Door
- Black Powder Coat Finish with White Storage Door
- 20 Gauge Durable Steel Construction
- High-impact Polystyrene Trays
- Free Standing or Wall Mount
- Stackable with Supplied Hardware

TIP-OUT STORAGE BINS



Tip-Out Storage Bins have a simple tip-out design that makes organizing and retrieving small items effortless. All our Tip-Out Bins have a Steel Frame and a Black Powder Coat Finish. Each tip-out tray is made of High Impact Polystyrene with seven adjustable dividers per tray to divide it into 8 separate compartments. These Tip-Out Storage Bins can be free standing or wall mounted and can also be stacked in any combination with supplied hardware. Available in four different tip-out tray configurations.

Part #	Description	
PL-T01	Single Tray	19" W x 4" D x 5.625" H
PL-T02	Double Tray	19" W x 4" D x 10" H
PL-T03	Triple Tray	19" W x 4" D x 14.375" H
PL-T04	Quad Tray	19" W x 4" D x 18.75" H

- 7 Adjustable Dividers Per Tray
- Black Powder Coat Finish
- 20 Gauge Durable Steel Construction
- High Impact Polystyrene Trays
- Free Standing or Wall Mount
- Stackable in any Combination

TRIPLE DRAWER HEAVY DUTY CART WITH LOCKING FLIP TOP

PLC303 "THE TOOL BUS"



Craftline's "TOOL BUS" Heavy Duty Tool Cart is constructed of Thick Steel with a Black Powder Coated Finish. The 3 drawers are equipped with Heavy Duty Ball Bearing Slides with Identification Strips to list drawer contents. These carts are ideal for Mobile Work Stations with Easy Moving Casters that can support up to 200 lbs each. This Cart also features a Keyed Locking Flip Top Storage Area, Screwdriver Organizer and Internal Slide Lock that keeps drawers locked in place.

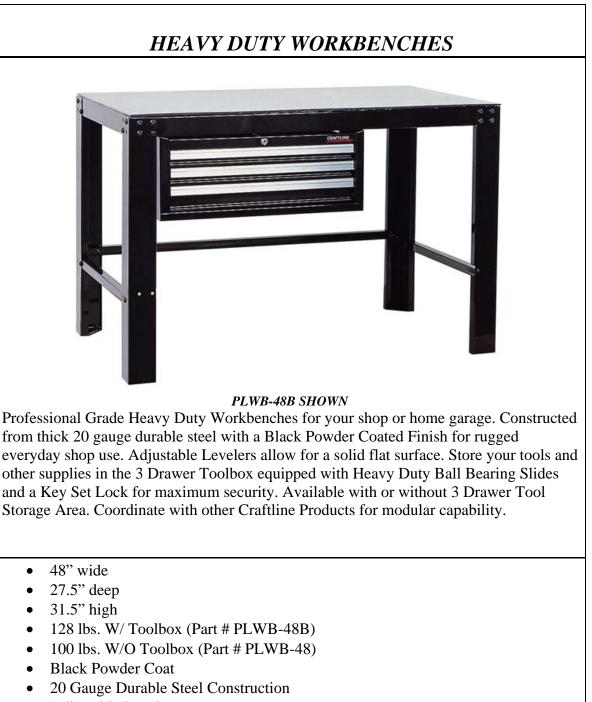
- 33.5" wide
- 20" deep
- 34.75" high
- 118 lbs
- 3 Drawers
- Drawers Equipped with Heavy Duty Ball Bearing Slides
- Identification Strips to List Contents
- Black Powder Coat
- 20 Gauge Durable Steel Construction
- Locking Flip Top
- Key Set Lockable
- Internal Slide Lock Keeps Drawers Locked in Place

SINGLE DRAWER HEAVY DUTY CART WITH FLIP TOP & TWO SHELVES PLC28-1




This Mobile Work Cart is constructed of Thick Steel with a Black Powder Coated Finish. It has a Heavy Duty Ball Bearing Slide Storage Drawer with Identification Strip to list Drawer Contents. The Flip Top adds additional storage space, 2 shelves allow storage of larger items and the Easy Moving Casters can support up to 200 lbs each. The Craftline Heavy Duty Single Drawer Cart is the Ideal Mobile Work Station.

- 28 1/3" wide
- 16 ¹/₂" deep
- 30" high
- 58 lbs.
- Black Powder Coat
- 20 Gauge Durable Steel Construction
- Single Drawer with Heavy Duty Ball Bearing Slides
- Identification Strip to List Contents
- 2 Storage Shelves
- Flip Top Storage Area (17)

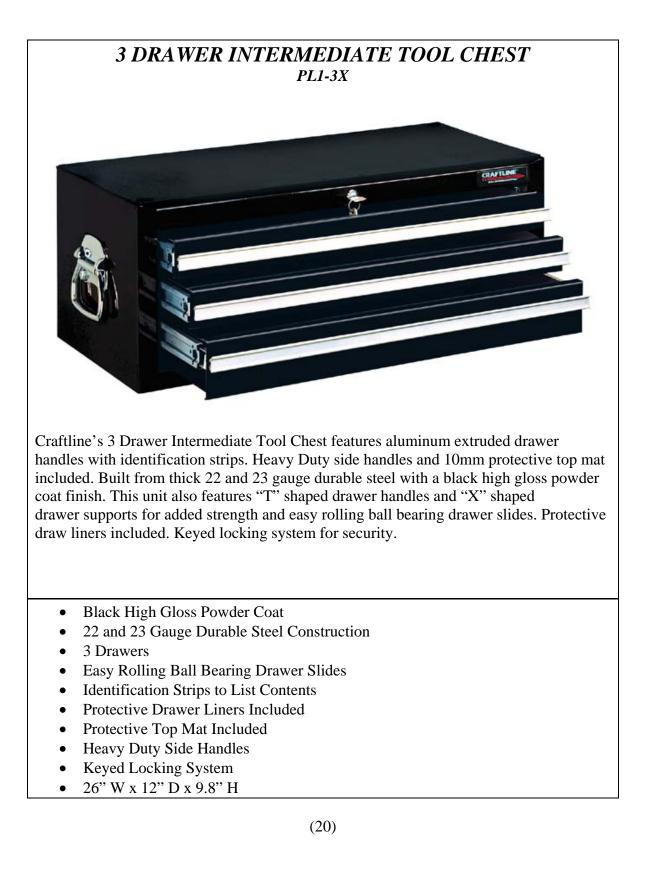


- Adjustable Levelers
- Key Set Lockable Tool Box (Part # PLWB-48B)
- Heavy Duty Ball Bearing Slides



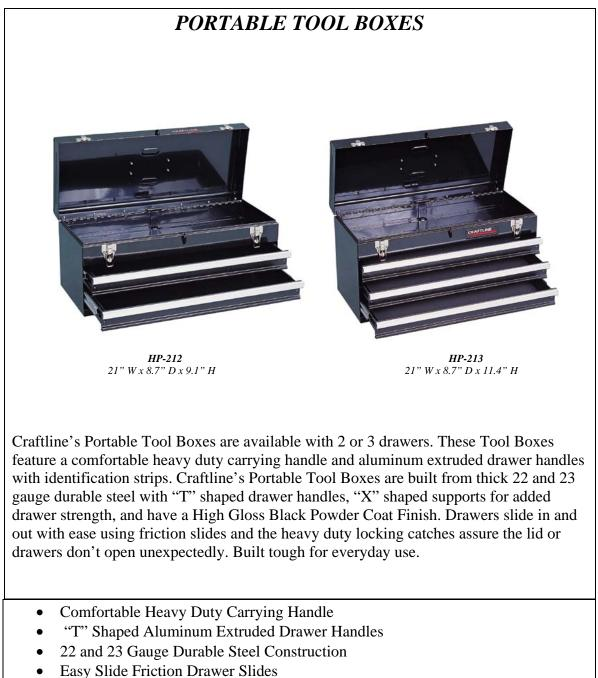
High Gloss Black Powder Coat finish. Each drawer has "T" shaped aluminum extrusion draw handles and "X" shaped supports for added drawer strength. Protective draw liners are included for each drawer. The large drawers are equipped with easy rolling ball bearing slides with a Keyed locking system for security.

- Black High Gloss Powder Coat
- 22 and 23 Gauge Durable Steel Construction
- Large Drawers Equipped with Ball Bearing Slides
- Identification Strips to List Contents
- Protective Drawer Liners Included
- Adjustable Dividers Included for Top Lid Storage
- Top Lid Carry Tray
- Heavy Duty Side Handles
- Keyed Locking System
- Aluminum Extrusion Drawer Handles
- Locking Hinges on the Lid





- Identification Strips to List Contents
- Adjustable Divider Design for Specific Storage Requirements



- Heavy Duty Locking Catches
- High Gloss Black Powder Coat Finish

BASES & ACCESSORIES

PART #	PRODUCT	ACCESSORY DESCRIPTION	QTY	ACCESSORY #
PL-AJP	METAL SERVICE	ADDITIONAL DIVIDERS	12	PL-AJPD
	TRAY			
PL-16BP	PLASTIC SERVICE	ADDITIONAL DIVIDERS	6	PL-16BPD
	TRAY			
	SERVICE TRAY			
PL-4D-M	RACK	BASE, 20.5" W x 12.5" D x 6" H	1	PL-20B-M
		DOUBLE WIDE BASE, 41" W	1	PL-41B-M
			1	
		LEG SET 12.5" D X 6' H	PR.	PL-LS-M
PL-4DH- M	SERVICE TRAY	BASE, 20.5" W x 12.5" D x 6" H	1	PL-20B-M
IVI	RAUR	DOUBLE WIDE BASE, 41" W		PL-41B-M
		LEG SET 12.5" D X 6' H	1PR.	PL-LS-M
			IFN.	FL-LO-IVI
PL-4DL-	SERVICE TRAY			
M	RACK	BASE, 20.5" W x 12.5" D x 6" H	1	PL-20B-M
		DOUBLE WIDE BASE, 41" W	1	PL-41B-M
		LEG SET 12.5" D X 6' H	1PR.	PL-LS-M
PL-4DF-				
Μ	SERVICE DRAWER	BASE, 20.5" W x 12.5" D x 6" H	1	PL-20B-M
	RACK	DOUBLE WIDE BASE, 41" W	1	PL-41B-M
		LEG SET 12.5" D X 6' H	1PR.	PL-LS-M
		ADDITIONAL DIVIDERS	12	PL-TDIV
PL-BB	DRAWER SYSTEM	BASE, 23.5" W x 22" D x 6" H	1	PL-23B
		ADDITIONAL DIVIDERS	12	PL-BBD
PL-BBK	DRAWER SYSTEM	BASE, 23.5" W x 22" D x 6" H	1	PL-23B
		ADDITIONAL DIVIDERS	12	PL-BBD
PL-BBL	DRAWER SYSTEM	BASE, 23.5" W x 22" D x 6" H	1	PL-23B
		ADDITIONAL DIVIDERS	12	PL-BBD
PL-				
UC1R-M	CABINET, SINGLE	BASE, 20.5" W x 12.5" D x 6" H	1	PL-20B-M
	DOOR	DOUBLE WIDE BASE, 41" W	1	PL-41B-M
		LEG SET 12.5" D X 6' H	1PR.	PL-LS-M
PL-UC2R	CABINET, DOUBLE	BASE, 35.25"W x 12.5"D x 6"H	1	PL-35B
	DOOR	LEG SET 12.5" D X 6' H	1PR.	PL-LS-M
			A	
PL-BC	BIN CABINETS,	BASE, 35.25"W x 12.5"D x 6"H	1	PL-35B
		LEG SET 12.5" D X 6' H	1PR.	PL-LS-M

